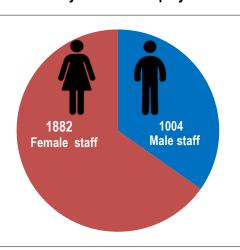
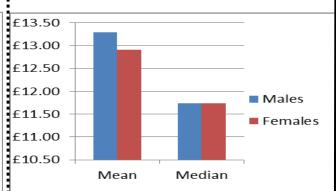
## GENDER SECONDAY GAY GAP (Solderdale Council 31 March 2018)

## Full-Pay Relevant Employees



	Male		Female		Total
Full-pay Relevant Employees 2018	1004	34.8%	1882	65.2%	2886
Full Time 2018	715	71.2%	866	46.0%	1581
Part Time 2018	289	28.8%	1016	54.0%	1305

## Mean and Median Gender Pay Gap



Mean Gender Pay Gap 2.9% Median Pay Gap 0%

Bonus Gender Pay Gap Mean 25.2% Median 33.3%

Proportion of male and female relevant employees receiving a bonus

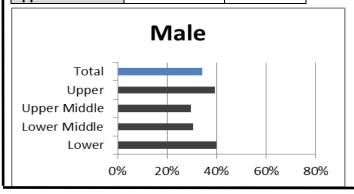


1.1%



2.8%

Quartile	Male	Female
Lower	39.9%	60.1%
Lower Middle	30.4%	69.6%
Upper Middle	29.6%	70.4%
Upper	39.3%	60.7%





Proportion of Males and Females in each Quartile Pay Band



